## Easy-use, fast and efficient!

### **ACQUISITION**

Version A **AKIVISION** software enables to configure all transmitters and modules of your installation, and to record and display measurements in real time.

# **Configuration** of instruments & modules

The software automatically searchs for all instruments from the network (slaves) and displays them.



It is then possible to proceed to all **settings** 

- channels and units
- analogue outputs
- alarms and relays
- measuring functions
- modules

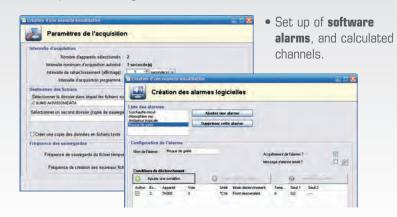
## **Users** acces management

Password secured acces!



## Configuration of acquisition

• Set up of measuring intervals.



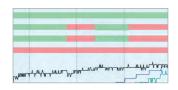
## **Display of** acquisition

#### Graphic display accurate and clear!

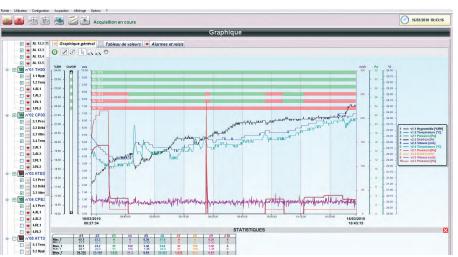
Allows to monitor measurements on the whole network thanks to graphic display and to consult statistics.

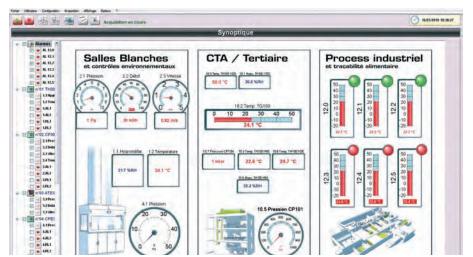
#### Visual!

Alarms are displayed in lines to make them more visible



#### 2 modes of display in real time!





#### Synoptic display user-friendly!

Alarms, instruments and measurements can be displayed directly from a drawing or a picture of installation.

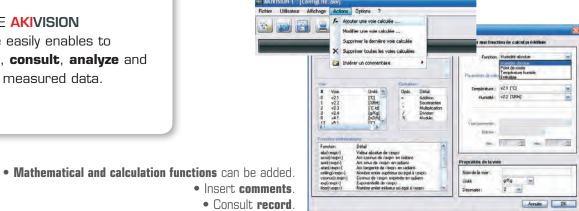
#### Practical!

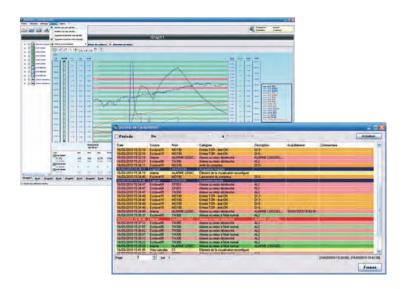
**Configuration** of instruments can be done by clicking on their representation

## **PROCESSING**

Version E **AKIVISION** software easily enables to process, consult, analyze and print all measured data.

### **Data processing** & exportation





## Remote lookup & display of your records

Make your own graphic presentations or statistics.



- Insert comments.

  - Consult record.